



1. go to the following website: http://www.my-gti.com/3148/volkswage...mware-upgrades These are the following updates for the MDI interface released by VW

1. This was released during **week 33 of 2009** Firmware rev. 090. If you have an early 2010 GTI you will have this at the start so continue on to the next updates

http://www.my-gti.com/1915/volkswage...e-upgrade-kw33

2. This was released during **week 22 of 2010** Firmware rev. 111. http://www.my-gti.com/2491/volkswage...0111-kw22-2010

3. This was released during **week 22 of 2011** firmware rev. 150 http://www.my-gti.com/3009/volkswage...0111-kw22-2011

4. This was released during **week 22 of 2011** firmware rev. 240 http://www.my-gti.com/3482/volkswage...0240-kw22-2011

5. This was released during **week 22 of 2012** firmware rev. 530 http://www.my-gti.com/3486/volkswage...0546-kw22-2012 THIS WILL NOT WORK ON YOUR MDI IF YOUR CAR WAS MADE BEFORE week 22 of 2012 so this link is more of a placeholder than an actual download link.

Now onto the install:

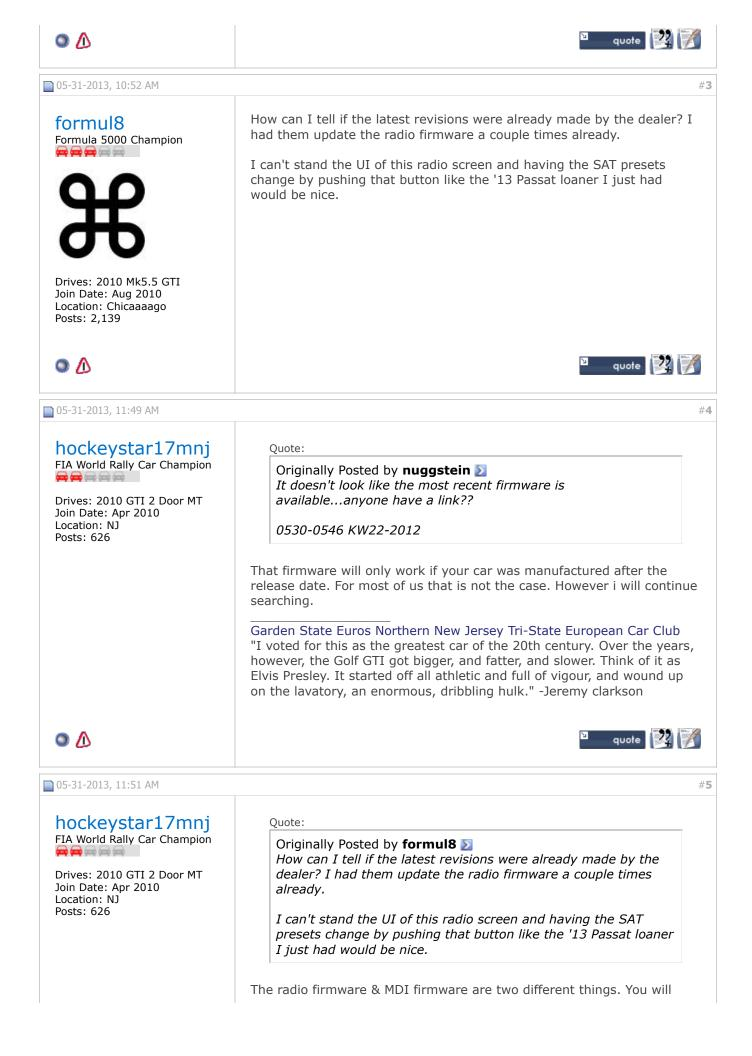
1. Make sure your USB drive is formatted as FAT16 or FAT32. If it is not you will have to use your windows based PC to format it. Typically all 4-8GB USB drives are formatted as FAT32 so you might not have to format it. NOTE: if your laptop/PC only has the options of formatting in NTFS or exFAT

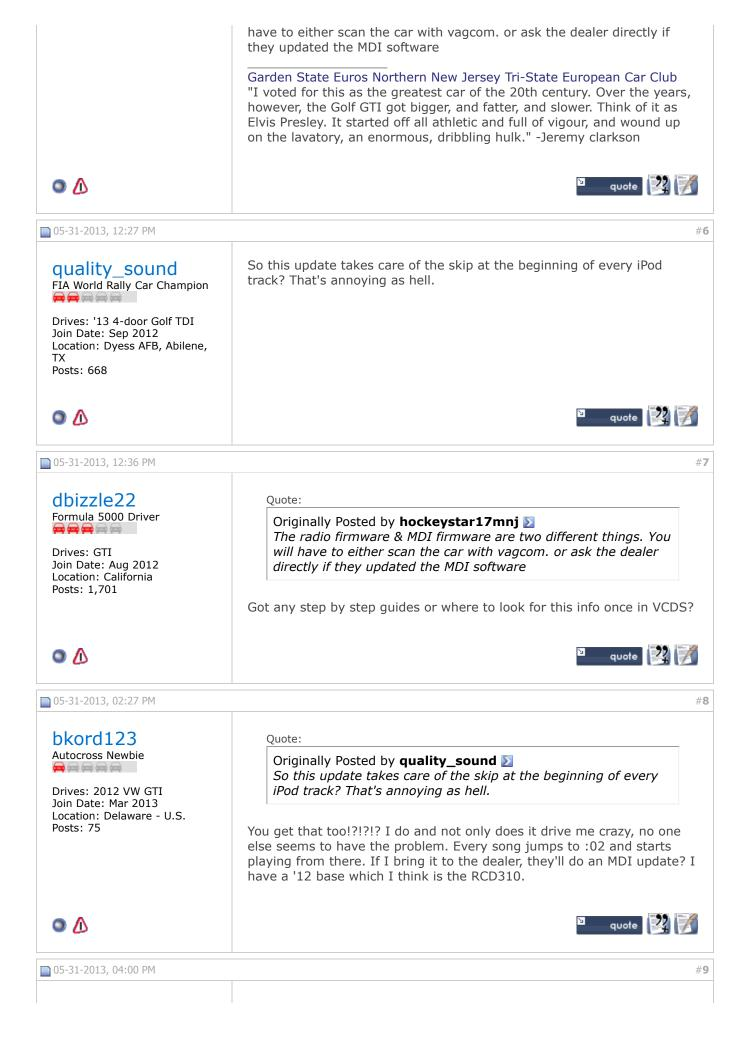
	then you will need to download a FAT32 formatter I used the following link for a home version of a formatter: http://download.cnet.com/MiniAide-Fa75701815.html
	2. Once the USB drive is formatted you will have to download the updates. Since my car is a 2010, built in 11/2009 I had the lowest firmware available so I started with firmware rev. 111. I downloaded from the links i posted above and downloaded it to the USB drive. Once its downloaded you will need to change the file name from mdi.bin.kwxx-20xx.enc to mdi.bin.enc , you might not see the .enc at the end of the file, this is fine, just make sure the mdi.bin name is shown. NOTE: DO NOT TRY TO OPEN THIS FILE, IT WILL CORRUPT IT AND YOU WILL HAVE TO RE-DOWNLOAD.
	3. Once the file has been renamed, unplug the USB from the computer.
	4. Install the USB to MDI adaptor to your MDI interface under your arm rest. If you have the IPOD adaptor already installed then remove it.
	5. Turn your car to accessory mode and turn on your head unit.
	6. Plug in the USB cable and turn the head unit to AUX mode
	7. After about 5 seconds you will see the display change to "Software update"
	8. After a minute you will see the display change to "Update complete"
	9. Remove the USB drive from the cable and re-install to the computer
	10. Delete the file and move onto the next firmware revision.
	NOTE: I did updates 2 & 3 to my MDI. Update 4 was not able to be downloaded. However when I checked my firmware it showed as firmware rev. 240. So whatever it did it seemed to update it to the newest firmware.
	Impressions: The MDI interface was much faster than the original firmware Song changes were working properly with no hickups as of yet.
	Any questions feel free to PM me
	Garden State Euros Northern New Jersey Tri-State European Car Club "I voted for this as the greatest car of the 20th century. Over the years, however, the Golf GTI got bigger, and fatter, and slower. Think of it as Elvis Presley. It started off all athletic and full of vigour, and wound up on the lavatory, an enormous, dribbling hulk." -Jeremy clarkson
۵ (۵	🏼 quote 😰 🃝
05-31-2013, 10:41 AM	#2
nuggstein Formula 5000 Champion	It doesn't look like the most recent firmware is availableanyone have a link??

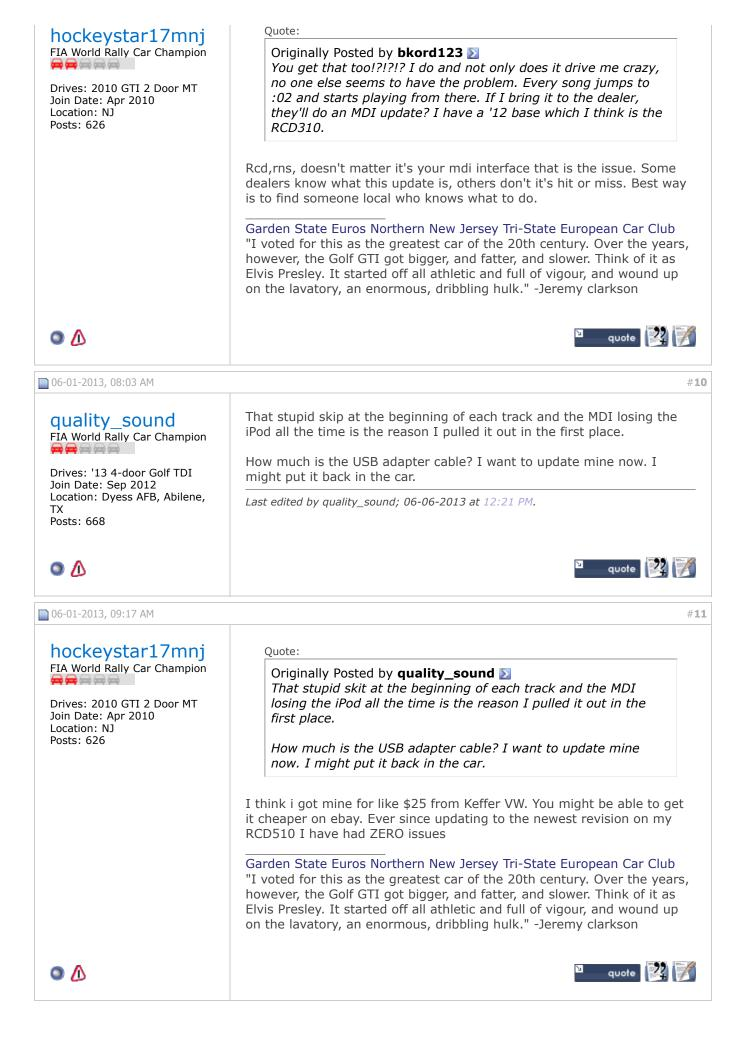
0530-0546 KW22-2012

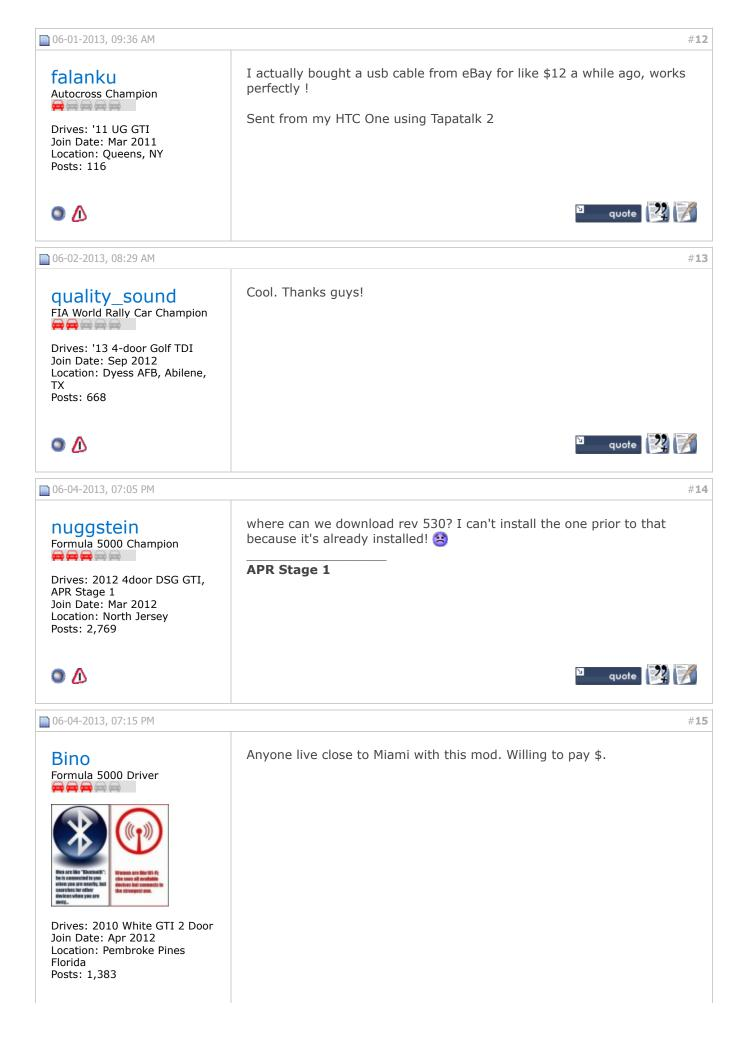
APR Stage 1

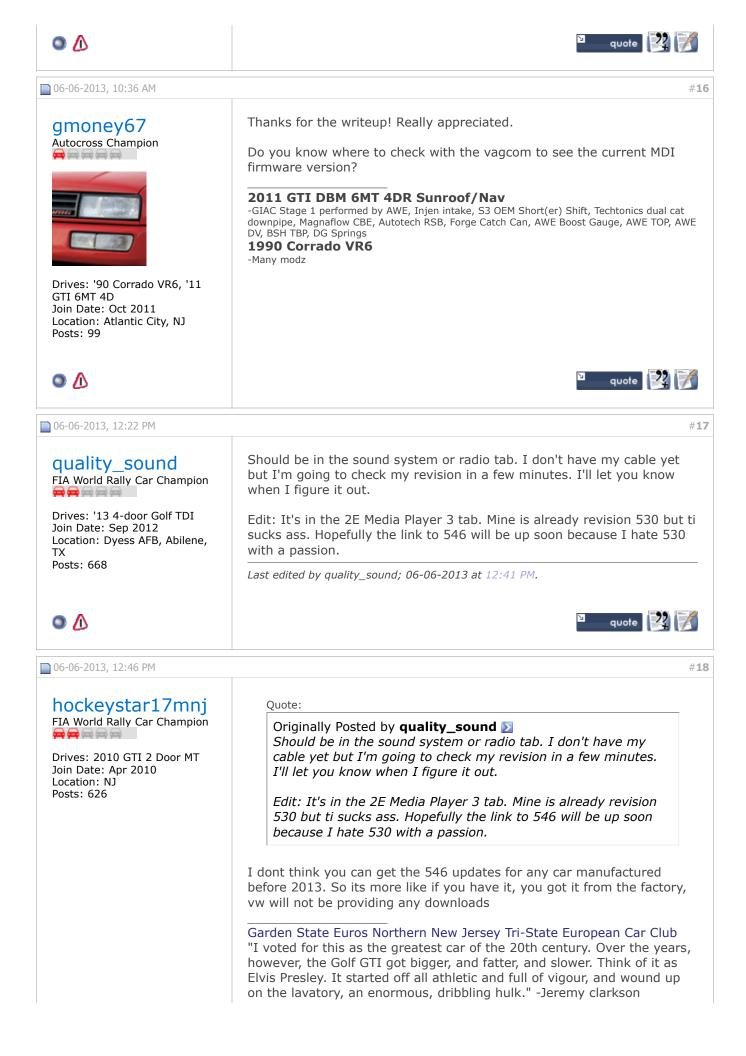
Drives: 2012 4door DSG GTI, APR Stage 1 Join Date: Mar 2012 Location: North Jersey Posts: 2,769

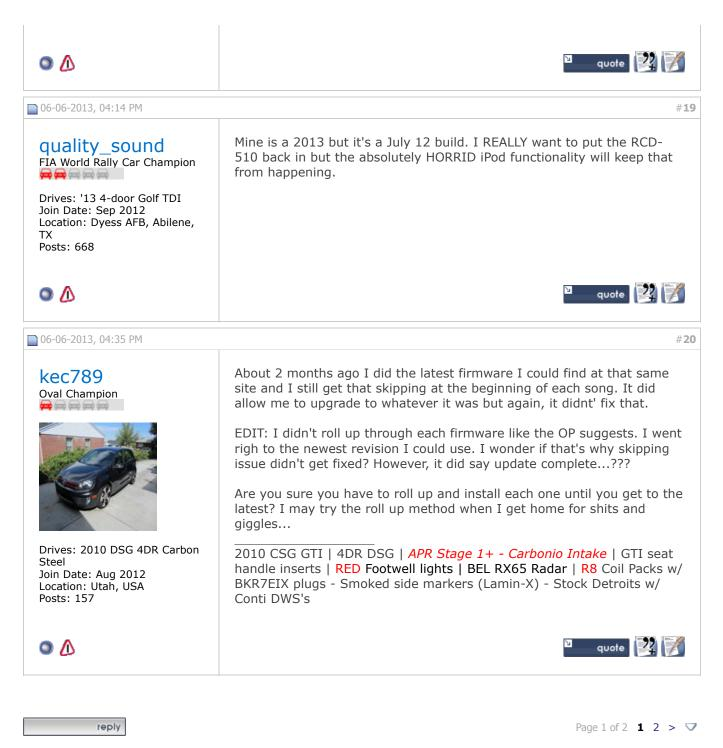













Tags

None

Quick Reply

Edit Tags



Options Quote message	in reply?	Show your signature	
		Post Quick Reply Go Advanced	
		« Previous Thread Next Thread »	
Posting Rules	۲		
You may post new threads You may post replies You may post attachments You may edit your posts			
BB code is On Smilies are On [IMG] code is On HTML code is Off		orum Jump	
	(DIY Guides and Discussions	\$ Go
		All times are GMT -5. The time now is 12:56 AM.	
New 3.7	Contact Us	- VW GTI MKVI Forum / VW Golf MKVI Forum / VW Golf R Forum / VW GTI Fo Golfmk6.com - Archive	

Powered by vBulletin® Version 3.7.2 Copyright ©2000 - 2015, Jelsoft Enterprises Ltd.